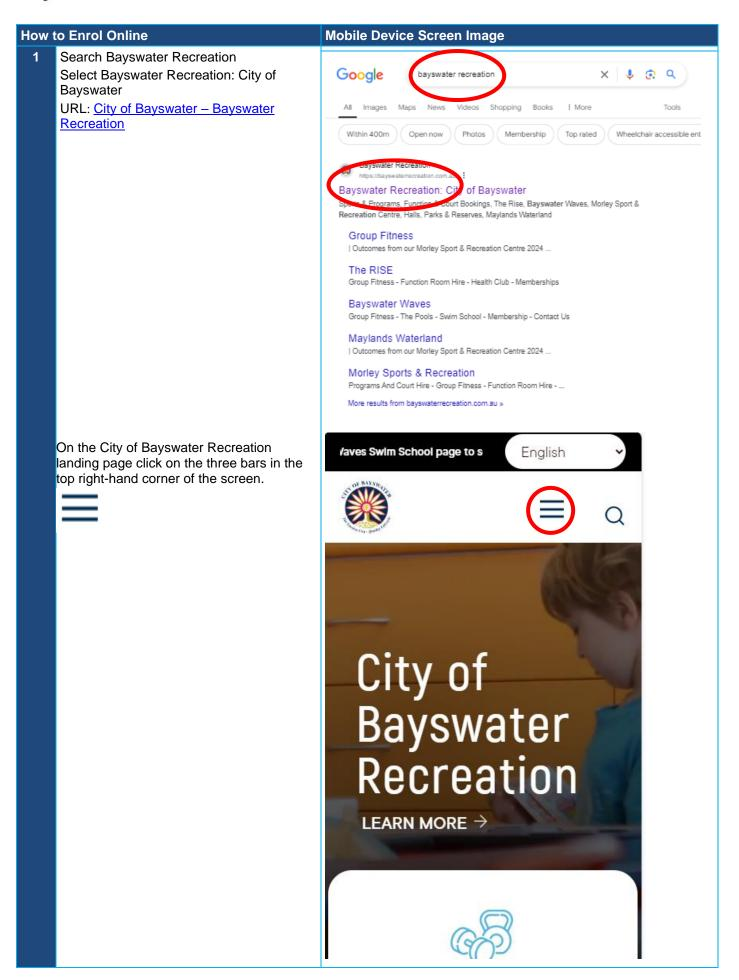
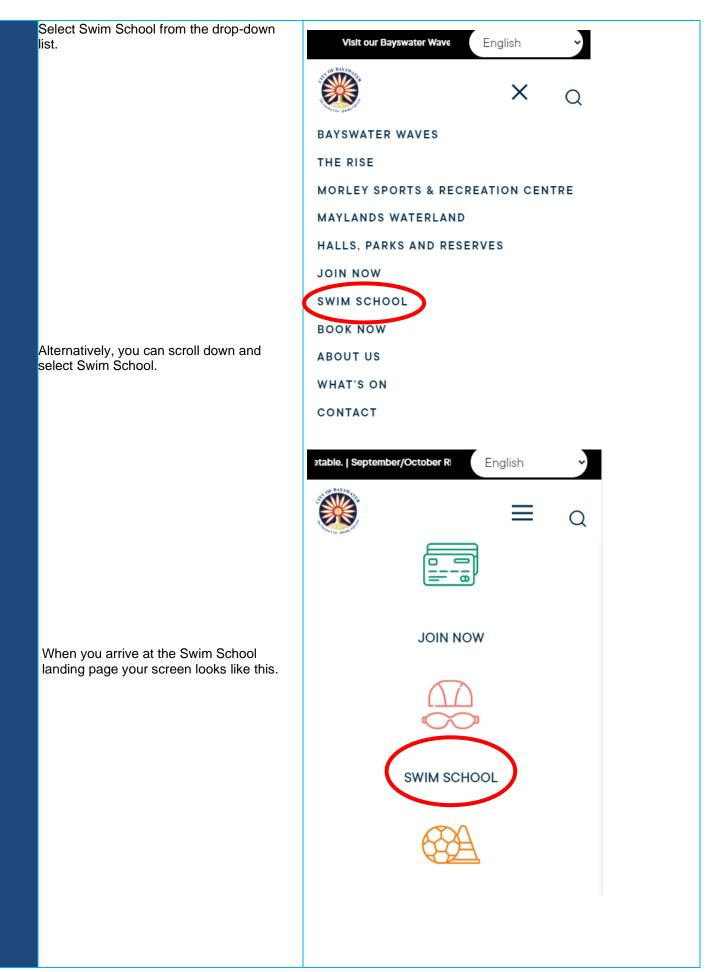
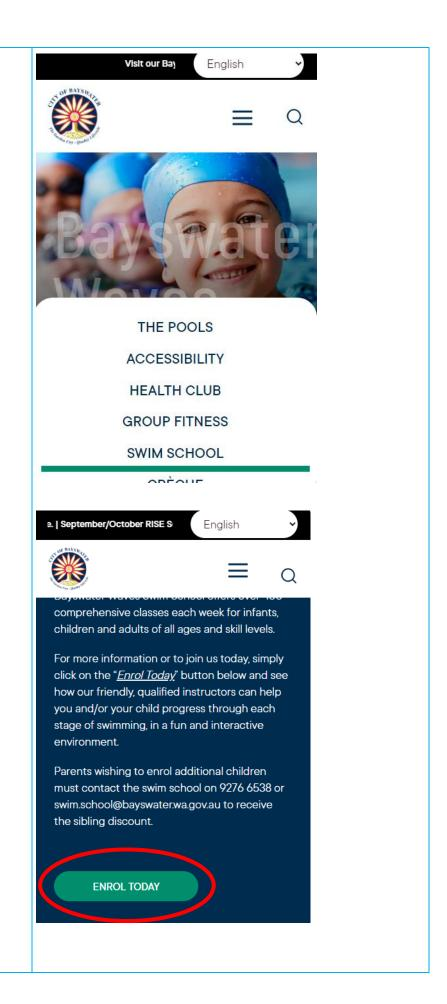
Bayswater



Bayswater





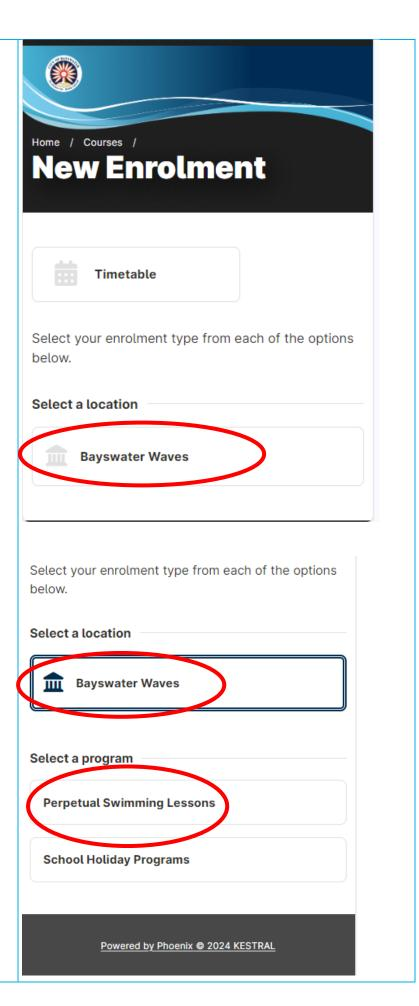
Sroll down and click on Enrol Today

You will now be redirected to the online portal.

https://phoenix.bayswater.wa.gov.au

Select Bayswater Waves

Select Perpetual Swimming Lessons



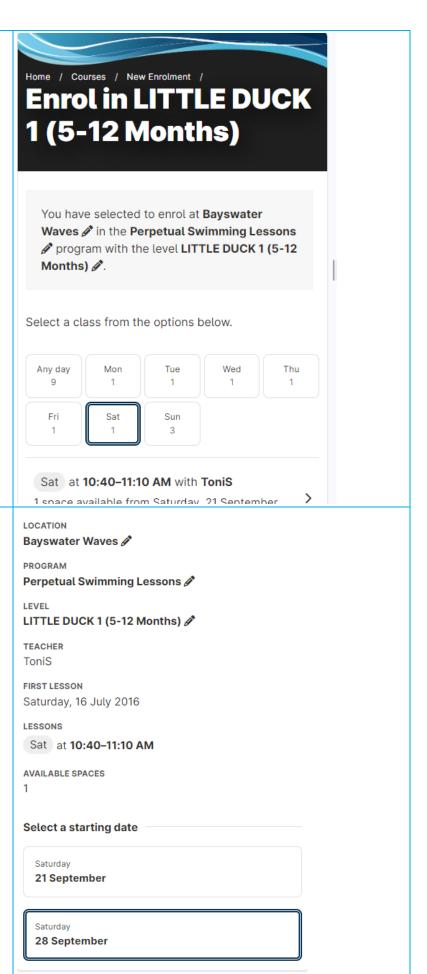
Bayswater

Select a location When presented with the class options -Choose the relevant lesson Bayswater Waves Select a program **Perpetual Swimming Lessons School Holiday Programs** Select a level LITTLE DUCK 1 (5-12 Months) Gentle assisted water introduction where your little one experiences how the water feels. Surface bubble blowing and supported float on matt. Supported arm and leg movement. Target age 5 to 11 months LITTLE DUCK 2 (12-18 Months) A progression of the gentle assisted water introduction this Once selected your screen should automatically scroll to the bottom **TEENAGE** Our Teenage classes are ideal for students aged between 12-17 who have not had the opportunity to participate in swimming lessons before, or need help with their swimming skills. Target age 13 to 16 years PRIVATE - NOT AVAILABLE FOR ONLINE SIGNUP NOT AVAILABLE ONLINE. PLEASE ENQUIRE DIRECTLY WITH THE SWIM SCHOOL Click Continue Continue

4 At the next screen choose a preferred day and class time.

On the next screen select a starting date

out of the two options provided.



5

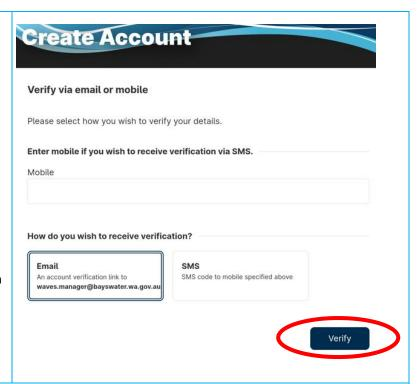
		LESSONS Sat at 10:40–11:10 AM AVAILABLE SPACES 1		
		Select a starting date Saturday 21 September		
	Once selected, scroll down and click Continue	In the next step, you will need to either log in or		
		create a new account to complete this enrolment. Continue >		
6	You will then be asked to Create a Login	Log In		
		Membership Number or Email Address *		
		Password *		
	Select Create Account – Bottom left-hand side of screen	Log In Create Account Forgot Your Password?		

When prompted fill in date of birth and **≡** Menu email details. **Create Account** Once you complete the following form, you will receive an SMS or email with instructions on how to proceed. Date of Birth * Membership Number or Email Address * Scroll down, read and select tick box to Terms & Conditions agree to the Terms and Conditions 1. Privacy Your information will be used to provide you with updates that may affect our service provision and/or access to facilities. This includes class cancellations, changes to operations, membership correspondence, etc. You may choose to opt out with staff once the membership enrolment is complete. By choosing to opt out of all correspondence, you agree and acknowledge that you will not receive important communications, updates or notices. You are agreeing to treat staff with respect and understand that your decision to opt out may result in being unaware of changes that directly affect you. 2. Age Limits Swimming Pools: Children under 13 years of age must be supervised by a responsible adult. Spa, Sauna and Steam Room: 16 years and over Health Club: 15 years and over Aerobics and Aqua aerobics: 13 years and over (15 years and over for any weight resistance classes) Hydrotherapy: 16 years or lavoant for anneauod programs) Mambarchine for gree to the terms & conditions Click on Create Create Powered by Phoenix © 2024 KESTRAL

9 You will be asked to verify your details via email or mobile.

Select preferred method and click Verify

On some devices you will only have one option and will be presented with a screen advising you that you will soon receive an email to activate your account.



10 You will then receive an email asking you to click on the link to confirm the account.

An account has been created for this email address. If you did not make this request, please disregard this email.

Copy and paste the following link into your browser to confirm your email address and continue:

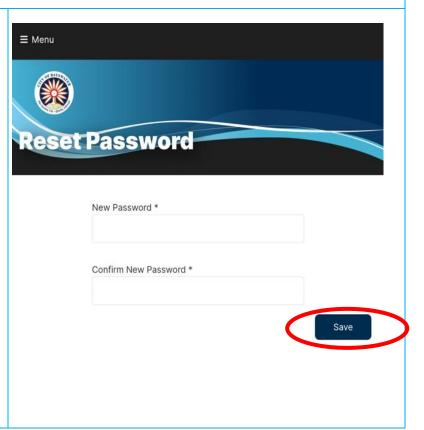
https://phoenix.bayswater.wa.gov.au/Account/Confirm/waves.manager@bayswater.wa.gov.au/pGuVfrn5Z PMhrv3UwJK755rosy v7sJ7SwGrizczD8%

Once verified you will be redirected to the portal to the reset your password screen.

Create a password and select Save

If you get a message stating that your password does not match, then it could be one of two things:

- 1. Your passwords don't match, or
- 2. Your password is not strong enough.



Enter your login details and select Log in **≡** Menu Membership Number or Email Address * Password * ☐ Remember Me Log In Create Account | Forgot Your Password? 13 You will then be presented with your selected class and first payment date FIRST LESSON Saturday, 16 July 2016 details. LESSONS Sat at 10:40-11:10 AM **AVAILABLE SPACES** Select a starting date Saturday 21 September Review the details and if correct scroll Saturday down and select continue 28 September Continue > Sack

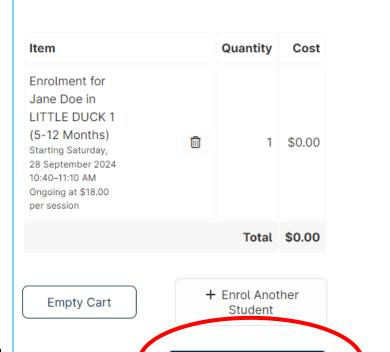
On the next screen select the relevant 14 enrolment button out of the options Someone else provided. You'll be asked to provide their details in the next step. any discounts available to the curr Choose Someone Else if this is their first selected person may not be available to others. time enrolling. Agreements Waves Conditions of Entry at all times, and are displayed at the facility entry. 13. Fees and Charges All prices are subject to change as per the City of Bayswater Fees & Charges. Notification of any approved changes to fees will be provided prior to the changes being implemented. Scroll down - read and acknowledge the 14. Certificates Certificates are provided upon request. Please see the Terms and Conditions by selected the tick Swim School Office if you would like to receive a certificate indicating progress and achievement. box and click on Continue. ve read and I agree to the Swim School Terms conditions Cancel Continue 15 When prompted, complete details of the new contact. Home / Courses / New Enrolment / New Contact Please enter your details below. After completing the new enrolment signup, this new person will be linked to your online account and will be accessed via the same username and password. You'll be able to switch between users via the Select User option from the account page. If you do not wish to have this person linked to your account, please cancel, then log out and create a new account for the enrolment instead. General Full Name *

Date of Birth *

City of **Bayswater**

	Once all details have been completed click			
	Continue	□ ADHD/ADD □ Asthma □ Autism Spectrum □ Chronic condition □ Cognitive Disorder □ Epilepsy		
		Emergency Contact Name		
		Emergency Contact Number		
		Cancel	Continue	>
16	When presented with the next screen			
	check the details and select - Continue to			
	Debit Sign up	Item	Quantity	Cost
		Enrolment for Jane Doe in LITTLE DUCK 1 (5-12 Months) Starting Saturday, 28 September 2024 10:40-11:10 AM Ongoing at \$18.00 per session	1	\$0.00
			Total	\$0.00
		+ Enrol Another Student Continue to Debit Sign up >		

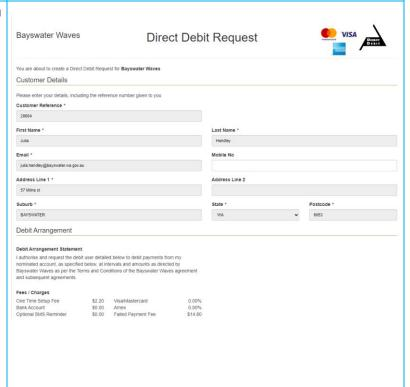
17 You will then be directed to a screen asking you to progress to the Direct Debit Signup



Direct Debit Signup

Click on the Direct Debit Signup button on the bottom RHS of screen.

As this is an encrypted third party form you will need to fill in your customer details.



City of **Bayswater**

first visit.

19 Complete your payment details. Payment Method Please choose a method of payment. To request a standard paper Direct Debit Authority form to sign and return, please contact the Business Read and agree to the terms of the Direct Debit and Service Agreement by checking the tick box Account Holder Name * 17 We authorise Ezidebit Pty Ltd ACN 096 902 813 (User ID No 342190, 342191, 428196) to debit my/our account at the Financial Institution identified above through the Bulk Electronic Clearing System (BECS) in accordance with this Direct Debit Request. Click on Submit. Ezidebit AU Direct Debit Request (DDR) Service Agreement (Version 1.12) Please print and retain for your records. This Direct Debit Request Service Agreement (Agreer your Direct Debit Request (DDR). Debiting Your Account

1. By agreeing to the DDR you authorise Ezidebit Pty Ltd ACN 096 902 813 (Direct Debit User ID number 342190, 342191, 428198) (referred to as Ezide ezidebit. Please go to reception when you first arrive at Bayswater 20 Once the payment has finished being Waves. processed you will receive a welcome email containing details of your enrolment. Customer service will provide you with a keytag that will provide access through the aquatic gates. The email will also contain important information to assist customers on their